DENTON INDEPENDENT SCHOOL DISTRICT

ANNUAL REVIEW OF INVESTMENT PERFORMANCE SCHOOL YEAR 2016-2017

October 24, 2017

SUBMITTED BY

DEBBIE MONSCHKE & JULIE SIMPSON

TABLE OF CONTENTS

DETAIL OF INVESTMENT PORTFOLIO - BY INVESTMENT TYPE For the Period July 1, 2016 Through June 30, 2017	1
COMPARISON OF DISTRICT'S PORTFOLIO YIELD vs. SELECTED BENCHMARKS For the Period July 1, 2016 Through June 30, 2017	2
COMPARISON OF U.S. TREASURY RATES July 2007 - June 2017	3
COMPARISON OF INVESTMENT POOL RATES July 2007 - June 2017	4
COMPARISON OF TEXPOOL INVESTMENT RATES July 2007 - June 2017	5
COMPARISON OF LONE STAR INVESTMENT POOL RATES July 2007 - June 2017	6
COMPARISON OF DISD INVESTMENTS July 2007 - June 2017	7
SCHEDULE OF MONTHLY INTEREST RATES July 2007 - June 2017	8
SCHEDULE OF AVERAGE INTEREST RATES July 2007 - June 2017	9
INVESTMENT EARNINGS BY POOL TYPE For the Period July 1, 2016 Through June 30, 2017	10
INVESTMENT EARNINGS BY FUND For the Period July 1, 2016 Through June 30, 2017	11
DAILY INVESTMENT BALANCE BY TYPE - GENERAL FUND For the Period July 1, 2016 Through June 30, 2017	12
DAILY INVESTMENT BALANCE BY TYPE - DEBT SERVICES For the Period July 1, 2016 Through June 30, 2017	13

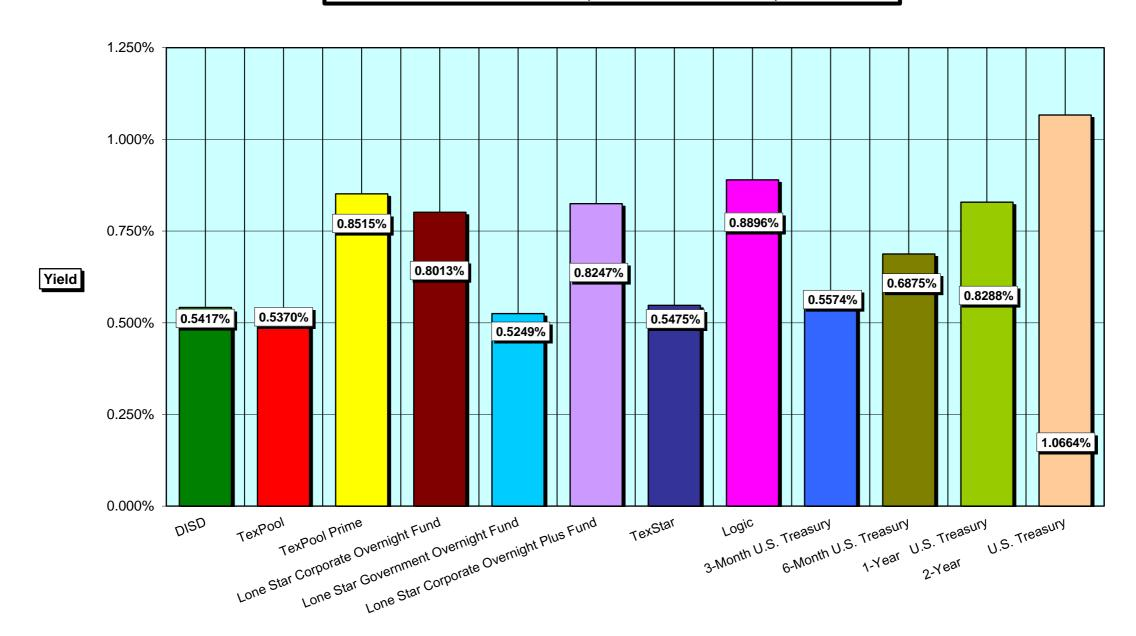
DENTON INDEPENDENT SCHOOL DISTRICT DETAIL OF INVESTMENT PORTFOLIO - BY INVESTMENT TYPE FOR THE PERIOD JULY 1, 2016 THROUGH JUNE 30, 2017

Investment Description	Average Daily Amount Invested	Actual Annual Earnings	DISD Yield (A)	Average Yield (B)
TexPool	\$94,152,549	\$501,330	0.5325%	0.5370%
Lone Star Government Overnight Fund	\$141,191,012	\$769,125	0.5447%	0.5249%
TexSTAR	\$125,354,494	\$683,324	0.5451%	0.5475%
Totals	\$360,698,055	\$1,953,779	0.5417%	0.5365%

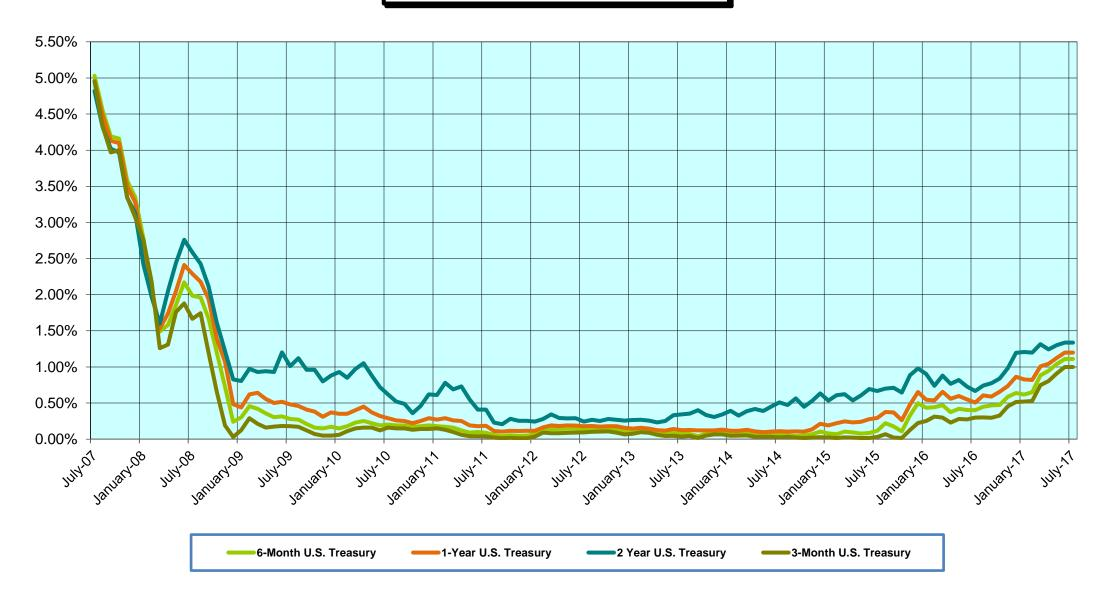
⁽A) - The DISD Yield is calculated based on the Actual Annual Earnings for the period of July 1, 2016 to June 30, 2017 divided by the Average Daily Amount Invested during the same period.

⁽B) - The Average Yield for each investment is based on an average of the published monthly average yield.

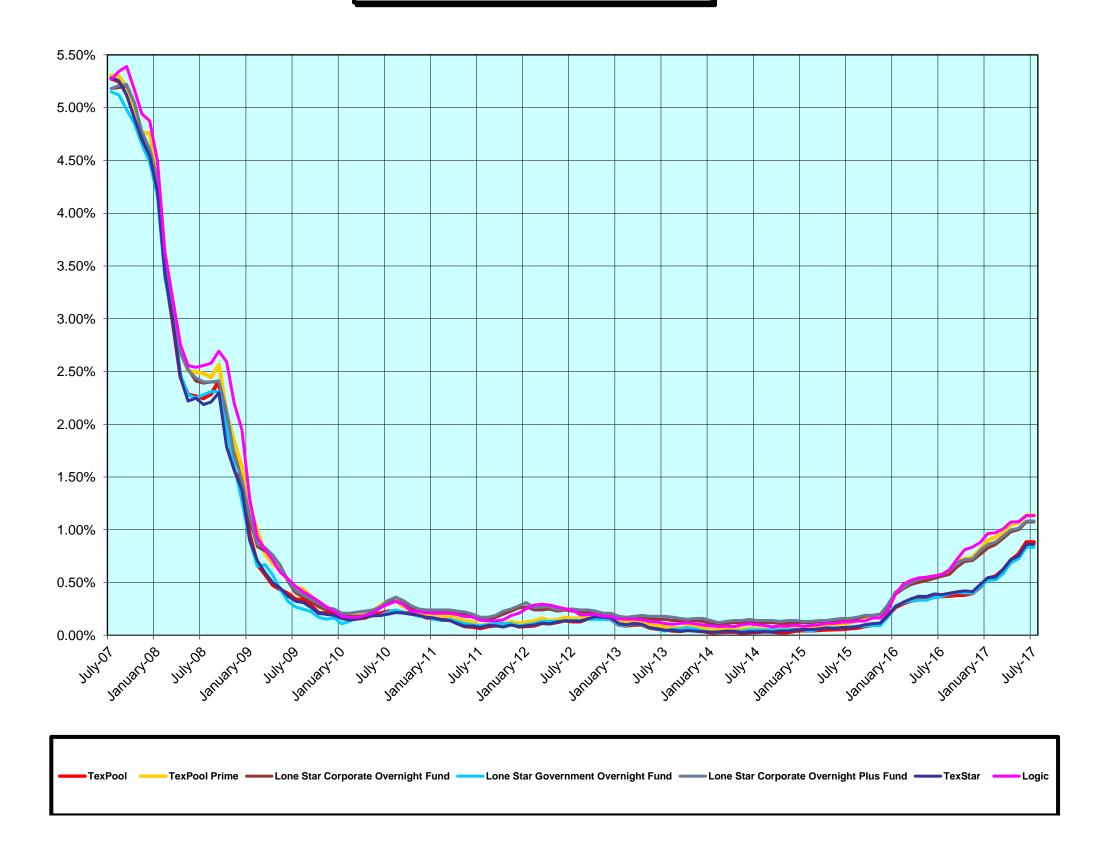
DENTON INDEPENDENT SCHOOL DISTRICT COMPARISON OF DISTRICT'S PORTFOLIO YIELD VS. SELECTED BENCHMARKS FOR THE PERIOD JULY 1, 2016 THROUGH JUNE 30, 2017



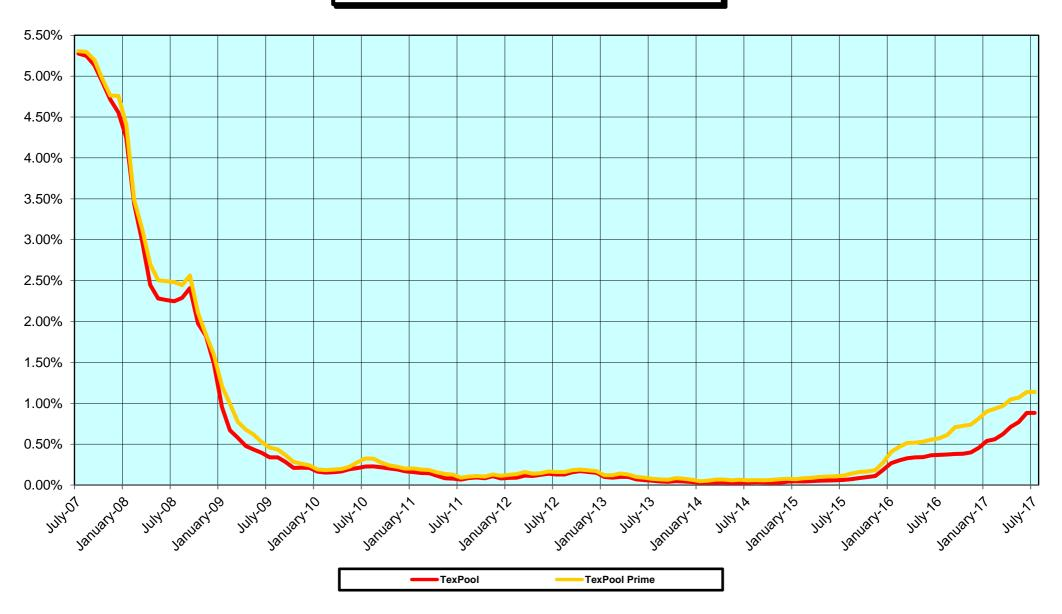
DENTON INDEPENDENT SCHOOL DISTRICT COMPARISON OF U. S. TREASURY RATES JULY 2007 - JUNE 2017



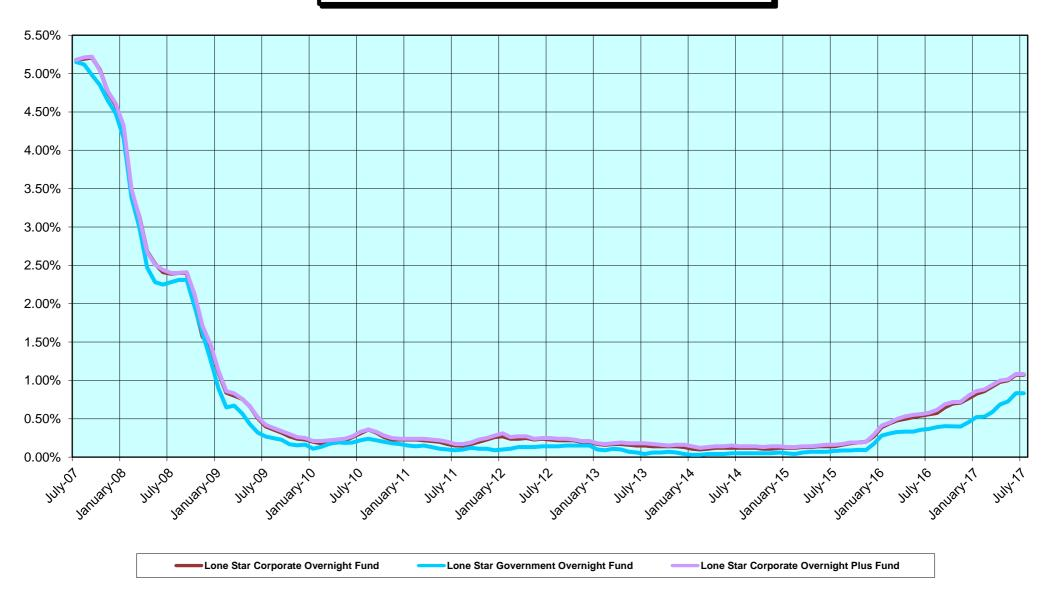
DENTON INDEPENDENT SCHOOL DISTRICT COMPARISON OF INVESTMENT POOL RATES JULY 2007 - JUNE 2017



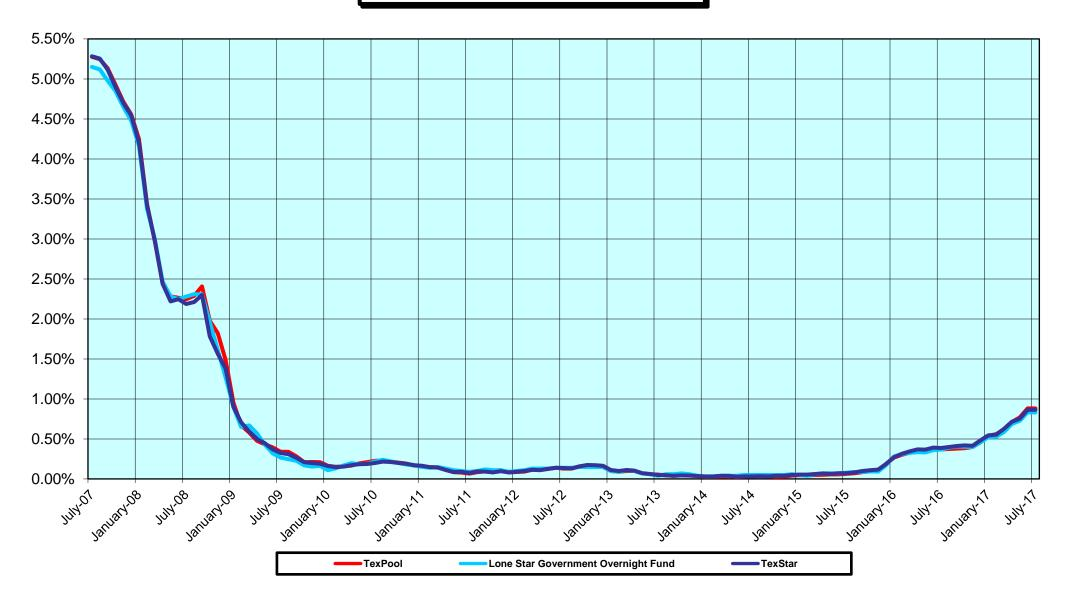
DENTON INDEPENDENT SCHOOL DISTRICT COMPARISON OF TEXPOOL INVESTMENT RATES JULY 2007 - JUNE 2017



DENTON INDEPENDENT SCHOOL DISTRICT COMPARISON OF LONE STAR INVESTMENT POOL RATES JULY 2007 - JUNE 2017



DENTON INDEPENDENT SCHOOL DISTRICT COMPARISON OF DISD INVESTMENTS JULY 2007 - JUNE 2017



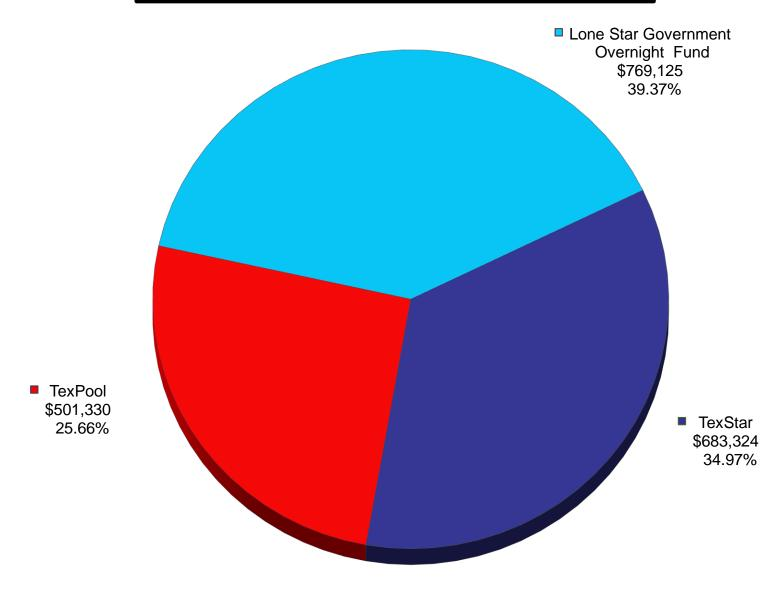
DENTON INDEPENDENT SCHOOL DISTRICT SCHEDULE OF MONTHLY INTEREST RATES JULY 2016 - JUNE 2017

	DISD	TexPool	TexPool Prime	Lone Star Corporate Overnight Fund	Lone Star Government Overnight Fund	Lone Star Corporate Overnight Plus Fund	TexStar	Logic	3-Month U.S. Treasury	6-Month U.S. Treasury	1-Year U.S. Treasury	2 Year U.S. Treasury
Jul-16	0.5417%	0.3690%	0.5718%	0.5580%	0.3677%	0.5785%	0.3861%	0.5740%	0.2994%	0.3997%	0.5071%	0.6652%
Aug-16	0.5417%	0.3737%	0.6101%	0.5764%	0.3915%	0.6142%	0.3990%	0.6218%	0.3003%	0.4465%	0.6045%	0.7426%
Sep-16	0.5417%	0.3799%	0.7068%	0.6481%	0.4044%	0.6883%	0.4123%	0.7248%	0.2943%	0.4660%	0.5903%	0.7750%
Oct-16	0.5417%	0.3828%	0.7230%	0.6985%	0.4014%	0.7167%	0.4202%	0.8112%	0.3265%	0.4729%	0.6552%	0.8377%
Nov-16	0.5417%	0.3987%	0.7402%	0.7094%	0.3987%	0.7207%	0.4144%	0.8364%	0.4540%	0.5850%	0.7360%	0.9817%
Dec-16	0.5417%	0.4570%	0.8148%	0.7655%	0.4560%	0.8017%	0.4815%	0.8791%	0.5129%	0.6377%	0.8635%	1.1958%
Jan-17	0.5417%	0.5385%	0.8992%	0.8266%	0.5211%	0.8606%	0.5452%	0.9642%	0.5190%	0.6171%	0.8274%	1.2077%
Feb-17	0.5417%	0.5591%	0.9322%	0.8590%	0.5266%	0.8816%	0.5533%	0.9716%	0.5268%	0.6511%	0.8182%	1.1968%
Mar-17	0.5417%	0.6222%	0.9665%	0.9211%	0.5869%	0.9398%	0.6269%	1.0089%	0.7465%	0.8823%	1.0084%	1.3142%
Apr-17	0.5417%	0.7121%	1.0477%	0.9796%	0.6864%	0.9977%	0.7140%	1.0739%	0.8043%	0.9463%	1.0417%	1.2430%
May-17	0.5417%	0.7689%	1.0683%	0.9999%	0.7260%	1.0128%	0.7535%	1.0761%	0.9061%	1.0371%	1.1235%	1.3006%
Jun-17	0.5417%	0.8817%	1.1371%	1.0730%	0.8326%	1.0835%	0.8631%	1.1333%	0.9987%	1.1083%	1.1993%	1.3370%

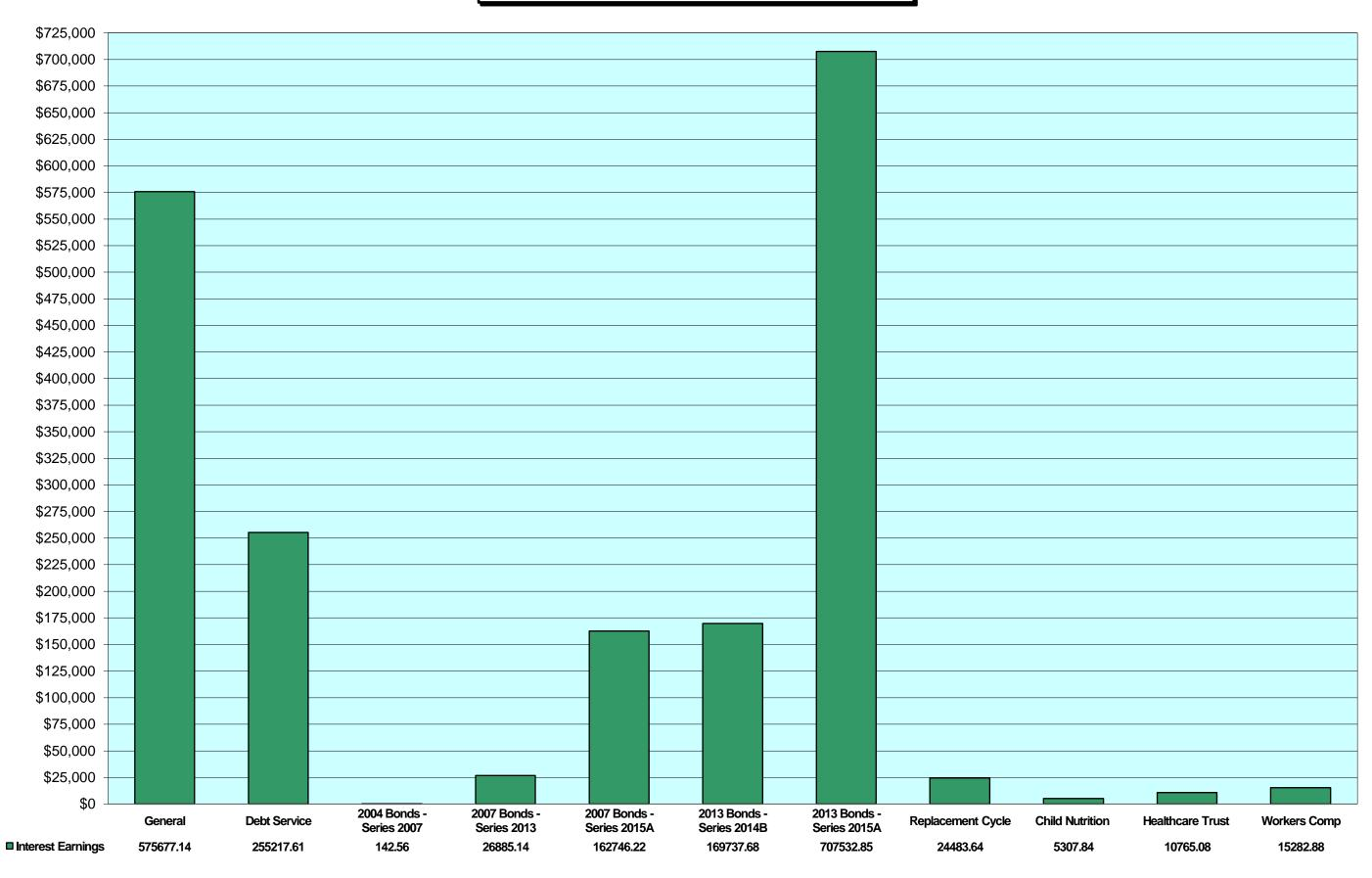
DENTON INDEPENDENT SCHOOL DISTRICT SCHEDULE OF AVERAGE INTEREST RATES JUNE 2007 - JUNE 2017

	DISD	TexPool	TexPool Prime	Lone Star Corporate Overnight Fund	Lone Star Government Overnight Fund	Lone Star Corporate Overnight Plus Fund	TexStar	Logic	3-Month U.S. Treasury	6-Month U.S. Treasury	1-Year U.S. Treasury	2-Year U.S. Treasury
Jun-07	5.2684%	5.2698%	5.2996%	5.1775%	5.2358%	5.1792%	5.2813%	5.2731%	5.0369%	5.1023%	5.0140%	4.7776%
Jun-08	3.5436%	3.9586%	4.0831%	4.0375%	3.8975%	4.0492%	3.9423%	4.1785%	2.9017%	3.0700%	3.0742%	3.0700%
Jun-09	1.3228%	1.3107%	1.4851%	1.4058%	1.2733%	1.4392%	1.2449%	1.6201%	0.5516%	0.8279%	1.0523%	1.3802%
Jun-10	0.1997%	0.2190%	0.2752%	0.2542%	0.1837%	0.2775%	0.2079%	0.2700%	0.1167%	0.2050%	0.3875%	0.9275%
Jun-11	0.1593%	0.1634%	0.2151%	0.2475%	0.1675%	0.2633%	0.1603%	0.2294%	0.1158%	0.1617%	0.2500%	0.5700%
Jun-12	0.1075%	0.0988%	0.1267%	0.2192%	0.1133%	0.2408%	0.0998%	0.2166%	0.0490%	0.0912%	0.1477%	0.2804%
Jun-13	0.1172%	0.1181%	0.1452%	0.1892%	0.1175%	0.2050%	0.1248%	0.1709%	0.0806%	0.1194%	0.1572%	0.2643%
Jun-14	0.0391%	0.0366%	0.0665%	0.1267%	0.0467%	0.1500%	0.0379%	0.1002%	0.0433%	0.0703%	0.1176%	0.3703%
Jun-15	0.0481%	0.0417%	0.0778%	0.1233%	0.0558%	0.1400%	0.0502%	0.0975%	0.0216%	0.0737%	0.1816%	0.5627%
Jun-16	0.2298%	0.2125%	0.3359%	0.3342%	0.2124%	0.3500%	0.2272%	0.3342%	0.1775%	0.3322%	0.4893%	0.7846%
Jun-17	0.5417%	0.5370%	0.8515%	0.8013%	0.5249%	0.8247%	0.5475%	0.8896%	0.5574%	0.6875%	0.8288%	1.0664%

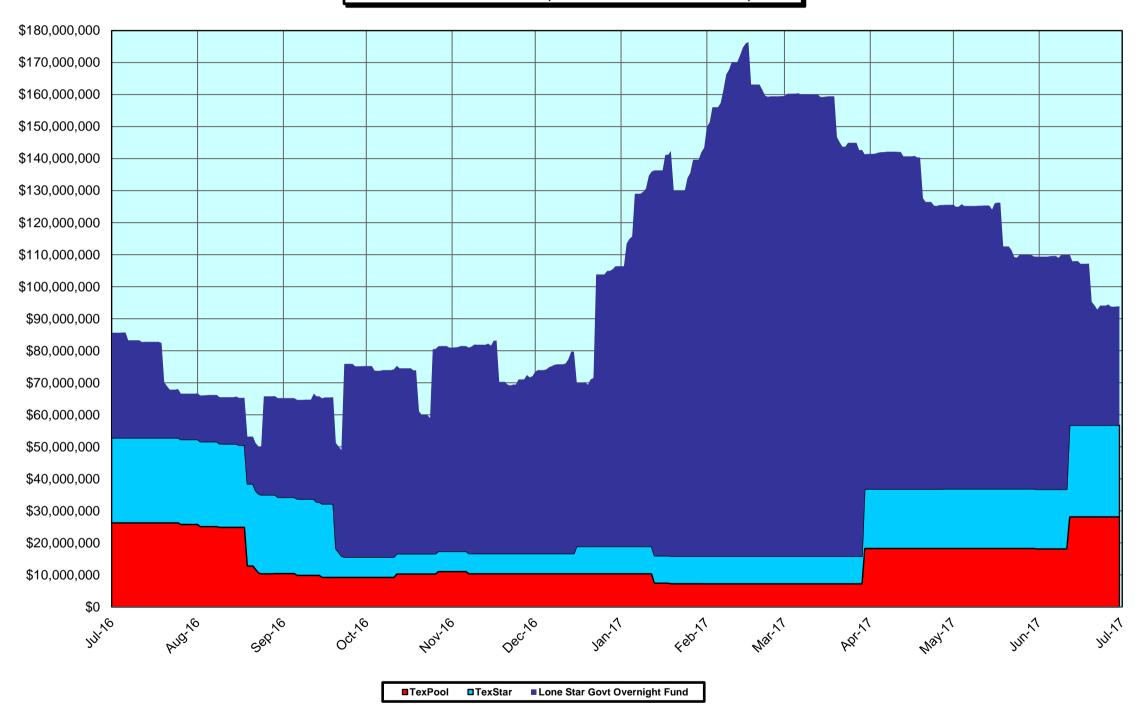
DENTON INDEPENDENT SCHOOL DISTRICT
INVESTMENT EARNINGS BY POOL TYPE
FOR THE PERIOD JULY 1, 2016 THROUGH JUNE 30, 2017



DENTON INDEPENDENT SCHOOL DISTRICT INVESTMENT EARNINGS BY FUND FOR THE PERIOD JULY 1, 2016 THROUGH JUNE 30, 2017



DENTON INDEPENDENT SCHOOL DISTRICT DAILY INVESTMENT BALANCE BY TYPE - GENERAL FUND FOR THE PERIOD JULY 1, 2016 THROUGH JUNE 30, 2017



12

DENTON INDEPENDENT SCHOOL DISTRICT DAILY INVESTMENT BALANCE BY TYPE - DEBT SERVICE FUND FOR THE PERIOD JULY 1, 2016 THROUGH JUNE 30, 2017

